© 2013, American Marketing Association Journal of Marketing PrePrint, Unedited All rights reserved. Cannot be reprinted without the express permission of the American Marketing Association.

Gratitude versus Entitlement: A Dual Process Model of the Profitability Implications of Customer Prioritization

Hauke A. Wetzel
Assistant Professor of Marketing
Platz der Goettinger Sieben 3
Faculty of Economic Sciences
University of Goettingen
37073 Goettingen, Germany
Phone: +49 551 39 20069

Fax: +49 551 39 20062

E-mail: <u>hauke.wetzel@wiwi.uni-goettingen.de</u>

Maik Hammerschmidt
Chaired Professor of Marketing and Innovation Management
Platz der Goettinger Sieben 3
Faculty of Economic Sciences
University of Goettingen
37073 Goettingen, Germany
Phone: +49 551 39 20070

Fax: +49 551 39 20070

E-mail: maik.hammerschmidt@wiwi.uni-goettingen.de

Alex R. Zablah
Associate Professor of Marketing
Enterprise Hall
Room 126
School of Management
George Mason University
Fairfax, VA 22030
Phone: +1 703 993 4174

Fax: +1 703 993 1809 E-mail: azablah@gmu.edu

The authors thank Editor Gary Frazier, the Area Editor, three anonymous reviewers, Tom Brown, Andreas Eggert, Stefan Hattula, Martin Klarmann, Jeroen Schepers, and numerous participants of the 2012 Harvard Thought Leadership on the Sales Profession Conference for their helpful comments and suggestions for improvement.

Gratitude versus Entitlement: A Dual Process Model of the Profitability Implications of Customer Prioritization

Abstract

Customer prioritization strategies — which focus a firm's efforts on the most important customers — are expected to improve account profitability. Anecdotal evidence suggests, however, that such strategies may also undermine account profitability by inducing customers to become overly demanding. Building on Social Exchange Theory, this research evaluates these competing perspectives across two field studies and finds that prioritization is best understood as a double-edged sword. Specifically, the results reveal that prioritization efforts initiate both a gratitude-driven process, which enhances sales and profit, *and* an entitlement-driven process, which increases service costs and reduces profit. Importantly, the findings indicate that prioritization tactics differ in the extent to which they trigger these competing processes and thus in their ability to influence account profitability. Finally, the results also reveal that critical moderators (competitive intensity and prioritization transparency) determine the extent to which the entitlement-driven process undermines the gratitude-driven process. For managers, the findings suggest that depending on the tactics employed and moderating conditions, prioritization can either have a positive, no, or even a negative effect on prioritized accounts' profitability.

Keywords: B2B, customer prioritization, dark side, entitlement, gratitude, rank equilibrium, reciprocity, Social Exchange Theory

What cost are business owners willing to pay for customer loyalty? ... I'm constantly tested by difficult customers who feel entitled to more than what they've paid ... Unreasonable demands are a drain on limited resources.

-Blog post by K.W., small business owner

This business owner's words echo a growing concern among marketers regarding the need to curtail the costs associated with serving increasingly entitled customers. Ironically – as Cisco Systems recently learned when it was forced to terminate its Platinum Plus Support Program for top-tier customers (Cisco 2012; Infoactiv 2009) – entitlement and its cost-producing effects are often an unintended byproduct of firms' customer prioritization strategies. Such strategies aim to enhance account profitability by focusing organizational efforts on a firm's most important customers (Rust, Lemon, and Zeithaml 2004). This research seeks to improve understanding of how firms can develop prioritization strategies that avoid the perils associated with entitlement while still encouraging customer behaviors that enhance profitability.

Customer prioritization has become common practice among B2B firms and an important topic in marketing research (Reinartz, Krafft, and Hoyer 2004). Prior research largely focuses on investigating prioritization's impact on desirable, revenue-generating customer behaviors such as loyalty (Homburg, Droll, and Totzek 2008), retention (Verhoef 2003), and positive word of mouth (Lacey, Suh, and Morgan 2007). Extant research also evaluates how these customer behaviors and related financial outcomes are influenced by prioritization tactics that differ in regard to the types of benefits they confer. Specifically, prior research examines tactics that provide customers with concrete benefits, as occurs when suppliers adapt offers to meet prioritized customers' needs (Homburg, Droll, and Totzek 2008); tactics that provide customers with symbolic benefits, such as an elevated customer status (Dréze and Nunes 2009); and tactics that are hybrid in nature and thus simultaneously provide customers with concrete and symbolic benefits, as is the case when customers are given exclusive offers (Barone and Roy 2010) or

receive preferential treatment (De Wulf, Odekerken-Schröder, and Iacobucci 2001).

Empirical research to date, however, has not examined prioritization's effects on undesirable, cost-generating customer behaviors such as entitlement. Yet, as anecdotal evidence suggests, prioritization may undermine account profitability precisely by encouraging such behaviors. Furthermore, while different prioritization tactics are often used simultaneously, prior research has not compared their impact on behavioral and financial outcomes nor their relative effectiveness across contexts (Henderson, Beck, and Palmatier 2011). Such insight is critical to managers charged with leveraging multiple tactics to enhance prioritization outcomes.

Given these knowledge gaps, which are illustrated with greater detail in Table 1, our study seeks to answer the following research questions. (1) To what extent do undesirable customer behaviors undermine prioritization programs' profit-generating potential? (2) Do prioritization tactics differ in their relative impact on undesirable versus desirable behavioral and financial outcomes? (3) Do prioritization tactics' relative effects on undesirable versus desirable behavioral and financial outcomes vary across contexts?

Social Exchange Theory (SET) (Blau 1964; Homans 1961; Thibaut and Kelley 1959) offers a theoretical foundation for answering these questions. SET relies on norms to explain exchange behavior. Applied to our context, SET's reciprocity norm suggests that *customer gratitude*, i.e., buying behaviors motivated by a felt obligation to reciprocate supplier-provided benefits, is a critical intervening variable that explains why firms' prioritization tactics may enhance account profitability (Palmatier et al. 2009). Further, SET's rank equilibrium norm (Cropanzano and Mitchell 2005; Meeker 1971) implies that customers with a high standing in suppliers' customer hierarchies will feel entitled to demand effort from suppliers that is commensurate with their standing. Accordingly, we suggest that *customer entitlement*, i.e., customers' expressed claims

for extra effort from a supplier based on the belief that they deserve it (Boyd and Helms 2005), is a second key intervening variable that counterbalances gratitude's effects and offers insight regarding why firms' prioritization tactics may reduce account profitability.

Our research builds on these and other SET tenets to make three key contributions. First, we contribute to SET's further development within the relationship marketing domain by exploring how norms beyond the well-accepted reciprocity norm influence exchange (Cropanzano and Mitchell 2005). Specifically, we introduce the rank equilibrium norm (Meeker 1971), which has been widely overlooked in relationship marketing research, to provide a more complete theoretical perspective on the behavioral responses firms' relationship-building efforts trigger among customers. Second, we contribute to the prioritization literature by establishing customer entitlement as a behavioral manifestation of the rank equilibrium norm and a mediator of prioritization tactics' profit impact. In so doing, we are the first to examine the possibility that prioritization tactics initiate undesirable, cost-generating behaviors among high-priority customers that ultimately reduce account profitability (Homburg, Droll, and Totzek 2008). Third, we also contribute to the prioritization literature by developing a dual process model that posits gratitude and entitlement as competing behavioral mediators. This theoretical model explains why prioritization tactics differ in their revenue- and cost-producing effects (Lacey, Suh, and Morgan 2007) and, consequently, in their impact on customer-level profit growth (Henderson, Beck, and Palmatier 2011). The model also enables us to extend theoretical understanding of when prioritization tactics are more or less likely to have a positive, negative, or negligible effect on account profit growth due to the accentuation of revenue- or cost-generating customer behaviors across contexts (Shugan 2005).

[Insert Table 1 about here]

A Social Exchange Theory Perspective on Customer Prioritization

SET is useful for examining how customers respond to prioritization tactics because it explains how parties engaged in repeated exchange behave in response to being bestowed with benefits by an exchange partner (Blau 1964). Four aspects of SET make it highly germane to our research.

First, SET enables us to theoretically classify prioritization tactics based on their level of concreteness (Cropanzano and Mitchell 2005). Some tactics provide concrete benefits such as products designed to meet customers' specific needs, while others offer symbolic benefits such as customer status. Still others confer hybrid benefits. For instance, providing a prioritized customer with exclusive offerings not made available to an average customer is a hybrid tactic that simultaneously offers a concrete (product or service) and a symbolic benefit (appreciation).

Second, SET enables us to explain why prioritization produces heterogeneous financial outcomes across customers (Anderson and Jap 2005). According to SET, benefit provision triggers implicit governance norms among recipients that establish an appropriate set of responses to benefits received (Homans 1961). Further, multiple governance norms can operate simultaneously but independently of each other, thus creating the possibility that counterbalancing, parallel behaviors are activated among the benefit recipient (Meeker 1971). In the case of prioritization programs, offering benefits likely activates the reciprocity and rank equilibrium norms, which engender counterbalancing behavioral reactions among customers. The norm of reciprocity (Gouldner 1960) suggests that prioritized customers will be motivated to repay suppliers in the future for benefits received and is widely used to explain why firms' relationship marketing efforts result in desirable, revenue-generating buyer behaviors such as rebuying (Palmatier et al. 2009). In contrast, the rank equilibrium or status consistency norm suggests that customers engaged in exchange feel entitled to request service levels that are

commensurate with their relative standing in suppliers' customer hierarchy (Cropanzano and Mitchell 2005). Thus, the rank equilibrium norm offers insight into why prioritization schemes (that rank customers based on their importance to the firm) may engender undesirable, cost-generating buyer behaviors such as excessive demands.

Third, SET provides for a better understanding of why different prioritization tactics vary in regard to their consequences. All else being equal, SET indicates that while both norms can shape responses to benefits received, the role each norm plays in determining customer behavior depends on the nature of the benefits. Specifically, the exchange of symbolic benefits encourages ambiguous reactions and hence allows for responses to be shaped by the rank equilibrium norm to a greater degree than the exchange of concrete benefits which tends to elicit quid pro quo responses driven by the reciprocity norm (Cropanzano and Mitchell 2005; Foa and Foa 1974).

Finally, recent SET applications also stress that strategic thinking moderates behavioral responses following norm activation (Rapp, Bachrach, and Rapp 2013). That is, benefit recipients rely on informational cues to determine what type of response is likely to maximize their own utility in continued exchange (Lawler and Thye 1999). We build on these four critical aspects of SET to ground our conceptual model, which we discuss next.

Conceptual Framework

Figure 1 depicts the proposed dual process model. It contains parallel influence pathways that are initiated by three different prioritization tactics and exert competing indirect effects on account profitability. In the remainder of this section, we describe our model in detail, offer our rationale for construct and variable selection, and define relevant concepts.

[Insert Figure 1 about here]

Customer Prioritization Tactics

In selecting tactics for inclusion in our study, we identified a set of tactics from the extant literature that confer prioritized benefits, are commonly-employed in practice, and have received significant attention in prior research (Shugan 2005). From this set, we selected the tactic that best represents each of the three SET benefit classes (concrete, symbolic, and hybrid).

Core benefit provision, a concrete prioritization tactic, requires that firms align benefit bundles to prioritized customers' functional needs (Zablah et al. 2012). We define *core benefit provision* as the extent to which customers perceive that a supplier's offerings match their needs along critical business dimensions, including product features, pricing, services, and market know-how (Tuli, Kohli, and Bharadwaj 2007). Status elevation, a symbolic tactic, involves informing prioritized customers that they are viewed as high-priority accounts. While status elevation is free of concrete elements, it is a valued benefit in and of itself that motivates customer behavior (Festinger 1954). We define *status elevation* as the extent to which customers perceive that a supplier grants them a high standing within its customer hierarchy (Dréze and Nunes 2009). Finally, preferential treatment — a hybrid prioritization tactic — contains both concrete and symbolic elements; it involves offering prioritized customers benefits that are designated as being exclusive (Lacey, Suh, and Morgan 2007). We define *preferential treatment* as the extent to which customers perceive that they receive benefits from a supplier that are not

¹ Although suppliers strive to offer core benefits to all of their customers, the degree to which they do so depends on each customer's importance to the firm. Consequently, core benefit provision results in greater value being provided to customers assigned higher priority levels and thus represents the most intuitive prioritization tactic.

² Note that status is not simply a means to receiving preferential treatment. While both are certainly related, there is strong reason to expect that preferential treatment can occur in the absence of "high" status. In fact, as Drèze and Nunes (2009) show, customers perceive status as a benefit in its own right, regardless of accompanying privileges. Brady, Vorhees, and Brusco (2012) find that salespersons' efforts are often driven by factors unrelated to customers' status, such as commercial friendships and the need for social approval. Hence, certain customers may receive preferential treatment from a salesperson, even though it is inconsistent with their status within the supplier firm. On such occasions, customers are likely to recognize that while their accounts are relatively unimportant to the supplier, their "connection" with the salesperson enables them to receive this preferential treatment. For this reason, we treat preferential treatment and status elevation as distinct tactics whose role is worthy of co-exploration.

made available to all customers (De Wulf, Odekerken-Schröder, and Iacobucci 2001).

Behavioral Outcomes

As suggested by SET (Meeker 1971), gratitude and entitlement are norm-driven behaviors that may operate in parallel to counterbalance each other's effects. For that reason, and given their relevance in prioritization contexts, we consider each to be critical intervening variables that link prioritization tactics to account profitability (Butori 2010; Naumann, Minsky, and Sturman 2002; Palmatier et al. 2009). *Customer gratitude*, defined here as buying behaviors motivated by a felt obligation to reciprocate supplier-provided benefits, reflects how the norm of reciprocity eventually materializes into desirable behaviors (Morales 2005). *Customer entitlement*, which we define as customers' expressed claims for extra effort from a supplier based on the belief that they deserve it, reflects how the rank equilibrium norm or rank-induced expectations eventually materialize into undesirable behaviors (Fisk 2010; Magee and Galinsky 2008).

Financial Outcomes

Consistent with SET and Rust and colleagues' (2004) marketing productivity chain, we further propose that gratitude and entitlement become manifest in financial outcomes. *Sales growth* reflects the percentage change in revenues captured from products and services sold to each customer from t₀ to t₁. *Service cost growth* captures the percentage change in direct marketing and sales costs incurred to service each account from t₀ to t₁. *Profit growth* refers to the change in account-level profits from t₀ to t₁. Profit is gross profit less marketing and sales costs, with gross profit defined as net sales minus the costs of goods sold; marketing and sales costs include both the direct and indirect costs of servicing the account (Bowman and Narayandas 2004).

Moderators

SET suggests that behavioral responses to norm activation are strategic in nature and thus

contingent on informational cues that offer insight regarding the type of reaction that is likely to serve the benefit recipients' own future interests (Lawler and Thye 1999; Meeker 1971). Such cues arise from characteristics of the exchange relationship, supplier, and environment (Frazier et al. 2009). We included one moderator from each of these three categories in our study, with our choice determined by the moderator's level of relevance in a prioritization context.

Informational cues differ in their diagnosticity (Markle 2011) such that some cues are useful for evaluating how to respond to certain benefits while others are not (Jayachandran, Kalaignanam, and Eilert 2013). Further, perceived locus of control over the benefit being provided is considered an important determinant of a cue's diagnosticity (Palmatier et al. 2007). Thus, as explained below, we examine three tactic-moderator combinations, with their pairing determined by the extent to which each moderator offers cues diagnostic for determining the best response to the prioritization benefit in question given locus of control over its provision.

Dyadic tenure is diagnostic for determining customers' responses to core benefit provision. Customers are motivated to experience continuous fulfillment of their core needs and hold salespeople responsible for delivering on this concrete exchange dimension (Palmatier et al. 2007). A focal salesperson's ability to effectively match buyers' needs to concrete supplier benefits has been shown to improve over time (Homburg, Wieseke, and Bornemann 2009). Thus, dyadic tenure, an exchange relationship characteristic referring to the time a salesperson has serviced a particular customer account, is one source of information about the likelihood of future need fulfillment when working with a particular supplier and, as such, is diagnostic for shaping customers' response to core benefit provision (Doney and Cannon 1997).

Prioritization transparency is diagnostic for determining customers' responses to status elevation. The symbolic benefits provided by status elevation arise from decisions that apply to

the entire customer base and are controlled by the firm. Thus, information about how suppliers make these decisions plays an important role in determining customers' responses to being awarded an elevated status (Frazier et al. 2009; Palmatier et al. 2007). *Prioritization transparency*, a supplier characteristic that refers to the firm's level of openness with customers regarding the scheme utilized to adapt customer service levels, offers such information and therefore should be diagnostic for shaping customers' responses to status elevation.

Competitive intensity is diagnostic for determining customers' responses to preferential treatment. Preferential treatment – a hybrid tactic that combines concrete and symbolic benefits in an attempt to differentiate the firm from its competitors – is the result of many "behind the scenes" activities controlled by both the firm and its staff, making it difficult for customers to ascertain who controls the benefit (Palmatier et al. 2007). Given this unclear locus of control, information external to the relationship is most useful in shaping customers' responses to preferential treatment. Competitive intensity is an environmental characteristic that refers to customers' perceptions of the degree of supplier rivalry in the marketplace for their business (Jaworski and Kohli 1993) and hence offers such diagnostic information.

Hypothesis Development

Prior research suggests that prioritization results in heterogeneous financial outcomes across customers (Anderson and Jap 2005; Shin, Sudhir, and Yoon 2012). Our model helps explain this heterogeneity by accounting for prioritization tactics' competing indirect effects on profit growth and exploring how the competing effects' relative magnitude varies across tactics and contexts.

Prioritization Tactics' Profit-Enhancing Effect

Firms' prioritization efforts are driven by the notion that customer relationships are critical assets (Shugan 2005) such that incremental resources directed at select customers represent investments

that contribute to future profitability by maximizing revenues over time (Zeithaml, Rust, and Lemon 2001). Accordingly, and consistent with prior research which indicates that firms' prioritization efforts have a desirable effect on financial outcomes (Rust and Verhoef 2005), we expect that core benefit provision, preferential treatment, and status elevation enhance account-level profit growth.

The preceding expectation can be explained by SET's reciprocity norm, which suggests that prioritization tactics enhance profit growth because they motivate customers to repay suppliers for the benefits received through gratitude-driven changes in purchasing behaviors (Blau 1964; Morales 2005). Such changes might include increases in the amount of business customers award a supplier or opportunities to expand the relationship further (Palmatier et al. 2009). From a profitability standpoint, these relationship-expanding behaviors are desirable because they provide for sales growth, which ultimately leads to profit growth (Bowman and Narayandas 2004). In sum, we posit that prioritization tactics' positive effect on profit growth is sequentially mediated by gratitude and sales growth.

H1: (a) Core benefit provision, (b) preferential treatment, and (c) status elevation have a positive effect on profit growth that is first mediated by customer gratitude and subsequently by sales growth.

Prioritization Tactics' Profit-Reducing Effect

Anecdotal evidence suggests that, despite its many desirable effects, prioritization may also have an undesirable effect on financial outcomes. As Shugan (2005) notes, customer relationships become a liability if supplier's intensified efforts increase future costs to service an account, ultimately undermining profitability. Consequently, we expect that prioritization tactics will also exert a counterbalancing, negative effect on account-level profit growth.

Our rationale for this expectation is rooted in SET's rank equilibrium norm. The use of

prioritization tactics requires that extraordinary effort and focused attention be directed towards select customers. As a result, prioritized customers grow to perceive that they are worthy of the additional effort because they enjoy a high relative standing within the supplier's customer hierarchy. The rank equilibrium norm suggests that such perceptions may lead prioritized customers to feel entitled to constantly demand increased efforts from suppliers. Indeed, researchers theorize that prioritization can trigger an ego-focused self-concept that leads customers to feel superior and important to the point of deserving "adulation" from suppliers (Boyd and Helms 2005; Lacey, Suh, and Morgan 2007), and that it psychologically empowers customers to demand exceptional effort (Bolton, Kannan, and Bramlett 2000).

Prioritization thus reinforces customers' belief that if they demand greater resource investments, the supplier is likely to acquiesce. As a consequence, prioritized customers are likely to adopt entitled behaviors – such as tough negotiation and bargaining tactics when dealing with suppliers – that allow them to "capture" the privileges they believe they deserve (Castellucci 2010). Such behaviors naturally increase the costs associated with managing the exchange relationship over time (Zeithaml, Rust, and Lemon 2001), which has negative implications for account profitability. For instance, in order to meet the order turnaround times requested by a highly demanding customer, service staff may be required to work extra hours and thus be due overtime pay. Likewise, entitled customers may impinge tremendously on a sales representative's time with requests that are beyond the scope of his/her responsibility and that do not necessarily generate future revenue. In sum, we expect that prioritization tactics' negative effect on profit growth is sequentially mediated by entitlement and service cost growth.

H₂: (a) Core benefit provision, (b) preferential treatment, and (c) status elevation have a negative effect on profit growth that is first mediated by customer entitlement and subsequently by service cost growth.

Relation between Prioritization Tactics' Profit-Enhancing and Profit-Reducing Effects

We expect that prioritization tactics that more strongly activate the rank equilibrium norm (which increases service cost growth through entitlement) relative to the reciprocity norm (which increases sales growth through gratitude) have greater potential to undermine profit growth. Ceteris paribus, SET suggests that the rank equilibrium norm is expected to be more dominant when suppliers employ prioritization tactics that confer symbolic rather than concrete benefits. This is because symbolic benefits provide for increased latitude in behavioral responses and thus offer a greater window of opportunity for the rank equilibrium norm to exert its influence, while concrete benefits tend to more readily encourage reciprocal quid pro quo responses (Cropanzano and Mitchell 2005). Further, entitled behaviors guided by the rank equilibrium norm involve judgments about being worthy of receiving more. Such judgments are more easily made in comparison to others who are not deemed to be equally deserving and consequently require customer knowledge about their relative standing within suppliers' prioritization hierarchies (Meeker 1971). Tactics that provide more symbolic benefits (e.g., status elevation) convey such knowledge more explicitly than those that provide more concrete benefits (e.g., core benefit provision) (Barone and Roy 2010) and, as a result, should prime entitlement to a greater degree.

Given the preceding arguments, we expect that prioritization tactics differ in the extent to which their negative and positive indirect effects counterbalance each other. Based on the nature of the benefits they provide, we expect that the ratio of prioritization tactics' negative indirect effect and their positive indirect effect will be higher the more symbolic benefits a tactic confers.

H3: The negative indirect effect on profit growth (via entitlement and cost growth) relative to the positive indirect effect on profit growth (via gratitude and sales growth) is (a) stronger for status elevation than for preferential treatment, (b) stronger for status elevation than for core benefit provision, and (c) stronger for preferential treatment than for core benefit provision.

Moderators of Prioritization Tactics' Effects

SET posits that behavioral responses following norm activation are strategic in nature and thus contingent on factors that help benefit recipients determine the type of behavioral responses (gratitude versus entitlement) that best serve their own future interests (Rapp, Bachrach, and Rapp 2013). Consistent with this perspective, we consider moderators that regulate the relative extent to which customers engage in entitlement versus gratitude in response to benefits received. Extending this logic to our entire dual process model, our focus is on moderators that are theoretically expected to affect prioritization's impact on profit growth by altering the ratio of each tactic's negative indirect effect on profit growth and its positive indirect effect.

Dyadic tenure moderates the ratio of core benefit provision's competing indirect effects. We expect that core benefit provision's effect on profit growth is enhanced when dyadic tenure increases due to an attenuation of its negative indirect effect on profit growth relative to its positive indirect effect. First, we expect that increasing dyadic tenure weakens core benefit provision's negative effect on profit growth by attenuating entitled behaviors. Prior research indicates that customers perceive salespeople with longer interpersonal interaction histories as more competent in providing solutions because they have developed extensive customer need knowledge (Homburg, Wieseke, and Bornemann 2009). Supplier efforts to provide core benefits through stable dyads thus signals to customers that the supplier is focused on continuous customer need fulfillment (Tuli, Kohli, and Bharadwaj 2007). This discourages customers from engaging in entitled behaviors that may damage the continued "flow" of core benefits, ultimately reducing the potential for service cost growth and reduced profit growth.

Second, we anticipate that increasing dyadic tenure strengthens the positive effect on profit growth by accentuating customers' gratitude-driven responses. As suggested above, core benefit

provision under conditions of increasing dyadic tenure signals to customers that the supplier is capable of fulfilling their future core needs because the focal, supplier-assigned salesperson has the knowledge necessary to do so (Tuli, Kohli, and Bharadwaj 2007). Motivated by the desire to experience continuous need fulfillment, customers are more inclined to gratefully respond to core benefit provision, ultimately enhancing revenues and profits. In sum, when dyadic tenure is high, core benefit provision's profit impact via entitlement-driven behaviors relative to its impact via gratitude-driven behaviors is weaker than when dyadic tenure is low.

H₄: Core benefit provision's negative effect on profit growth (mediated by entitlement and cost growth) relative to its positive effect on profit growth (mediated by gratitude and sales growth) is weaker (stronger) when dyadic tenure is high (low).

Competitive intensity moderates the ratio of preferential treatment's competing indirect effects. We posit preferential treatment's effect on profit growth is reduced when competitive intensity is high due to an accentuation of its negative indirect effect on profit growth relative to its positive indirect effect. On the one hand, we expect that increasing competitive intensity strengthens preferential treatment's negative effect on profit growth by encouraging entitled customer behaviors. More precisely, we posit that customers interpret preferential treatment in highly competitive environments as an indication that they possess heightened relative market power (Homburg, Müller, and Klarmann 2011). As a consequence, customers are likely to feel empowered to demand more from suppliers to enhance their own future outcomes from the relationship, accentuating preferential treatment's impact on customer entitlement and its costenhancing, profit-reducing effects.

On the other hand, we expect that increasing competitive intensity weakens preferential treatment's positive effect on profit growth by discouraging customer gratitude. We theorize this occurs because, under conditions of high competitive intensity, customers interpret preferential

treatment as a persuasion attempt designed to ensure the supplier can keep up with competitive offerings (Lacey, Suh, and Morgan 2007; Morales 2005). Customers realize that gratitude's potential to improve their future exchange outcomes is limited because they can obtain the same or better outcomes from other suppliers. This reduces their motivation to engage in reciprocal behaviors and hinders suppliers' profit growth by diminishing sales growth levels. In sum, the preceding arguments suggest that when competitive intensity is high, preferential treatment's profit impact via entitlement-driven behaviors is accentuated relative to its impact via gratitude-driven behaviors.

H₅: Preferential treatment's negative effect on profit growth (mediated by entitlement and cost growth) relative to its positive effect on profit growth (mediated by gratitude and sales growth) is stronger (weaker) when competitive intensity is high (low).

Prioritization transparency moderates the ratio of status elevation's competing indirect effects. We propose that status elevation's effect on profit growth is reduced when prioritization transparency is high due to an accentuation of its negative indirect effect on profit growth relative to its positive indirect effect. First, we anticipate that status elevation's negative effect on profit growth is strengthened when prioritization transparency is high due to a heightened activation of customer entitlement. Specifically, information about the connection between their past behaviors and status encourages customers to make requests from the supplier aimed at improving their own future outcomes because the status they have earned through their past behaviors entitles them to do so. This heightened demandingness increases service cost growth, thus reducing profit growth over time.

Second, we suggest that status elevation's positive effect is weakened when prioritization transparency is high because customer gratitude is discouraged. As noted earlier, a transparent prioritization scheme clearly informs customers of the connection between their prior purchasing

behaviors and their current customer status. This information suggests to customers that suppliers' exchange behavior is motivated by backward-looking, non-benevolent considerations to exploit the relationship rather than forward-looking, benevolent intentions to nurture future exchange. When customers perceive suppliers' motivations as non-benevolent, they do not view reciprocal behaviors as most appropriate for maximizing their own future outcomes (Foa and Foa 1974; Palmatier et al. 2009), thus diminishing status elevation's impact on gratitude and hindering sales and profit growth. In sum, we expect that prioritization transparency accentuates entitlement-driven relative to gratitude-driven customer behaviors.

H₆: Status elevation's negative effect on profit growth (mediated by entitlement and cost growth) relative to its positive effect on profit growth (mediated by gratitude and sales growth) is stronger (weaker) when prioritization transparency is high (low).

Study 1

Study Overview

We conducted two studies to test our research hypotheses. Study 1 serves as a baseline investigation of the competing indirect effects proposed in our dual process model (H1-H2) and their relative magnitude across different prioritization tactics (H3). Study 2 provides an additional test of H1-H3 and evaluates the role of moderating factors (H4-H6). The two-study approach allows us to assess the cross-validity and generalizability of our findings across samples. One major difference between our samples relates to how the prioritized population is defined. In Study 1 we consider a firm that uses a gradual approach where each customer's prioritization level varies along a continuum. In contrast, Study 2 firms employ a discrete approach to prioritization where customers are assigned to one of two groups: prioritized versus non-prioritized. As a consequence, all customers are part of the population of interest in Study 1, while only prioritized customers are part of the population of interest in Study 2.

Design, Sample, and Procedure

Study 1 relies on survey data collected from a chemical supply company's customers in the German market. To avoid common method bias (Podsakoff et al. 2003), we matched these survey data with account-level sales, service cost, and profit data provided by the supplier. The typical customer in our sample is a mid-sized business that uses the materials procured from the supplier to manufacture products for other firms. The supplier ranked customers based on past sales and adjusted their efforts towards each customer accordingly. Our supplier contacts identified purchasing managers at the customer firms as the key informants for the study. Hence, using a three-wave procedure (survey mailing, follow-up phone call, second survey mailing), we invited purchasing managers of 300 randomly selected customer firms to complete a survey containing our construct measures (prioritization tactics, gratitude, and entitlement). This resulted in data for 197 customer accounts (effective response rate of 65.67%). Common tests for nonresponse bias confirmed it is not a concern in our study.³

Measures

We measured constructs using multi-item scales adapted from prior research (see Appendix A). We measured all constructs using seven-point, Likert-type scales anchored by strongly disagree = 1 and strongly agree = 7. We performed a confirmatory factor analysis (CFA) to assess the constructs' psychometric adequacy. The results indicate that all item loadings are significant (p < .01) in support of convergent validity and that the measurement model provides a good fit to the data (χ^2/d .f. = 2.61, p < .01, comparative fit index [CFI] = .94, and standardized root mean square residual [SRMR] = .06). Relatively high Cronbach alpha values (α = .83 or greater) confirm that the measures are reliable (Bagozzi and Yi 1988). We evaluated the constructs' discriminant validity using the Fornell and Larcker (1981) test, which revealed that each

³ Details are available from the authors upon request.

construct's average variance extracted (AVE) is higher than its squared correlation with any other variable in the model; we thus concluded that our measures possess discriminant validity and multicollinearity is not a problem in our model (Grewal, Cote, and Baumgartner 2004).

Finally, we obtained customer-level financial data on sales growth, service cost growth, and profit growth from the supplier for the year following the collection of the survey data. All financial data were measured continuously in percentage growth, e.g., sales growth was measured as $((sales_{t1}-sales_{t0})/(sales_{t0})) \times 100$. Table 2 reports descriptive statistics, correlations, and additional quality metrics of interest for our constructs and financial variables.

[Insert Table 2 about here]

Hypothesis Tests

We used structural equation modeling (SEM) in *Mplus* 6.1 to evaluate the relevant hypotheses (H1-H3) because it is superior to common regression analysis for testing indirect effects when sequential and/or parallel mediators are involved (Iacobucci, Saldanha, and Deng 2007; Preacher and Hayes 2008). We controlled for several potential confounds. First, we considered customer firm size and customer-supplier relationship duration as covariates that may influence the financial outcomes of an exchange relationship. Second, we accounted for the possibility that prioritization tactics are endogenous given that the intensity of each tactic directed towards an individual customer might be strategically set by the firm based on the tactic's anticipated effectiveness for triggering a behavioral response from the customer (Boulding et al. 2005; Manchanda, Rossi, and Chintagunta 2004). We controlled for this form of endogeneity using the procedure suggested by Garen (1984),⁴ which is commonly applied to similar problems in marketing research (e.g., Grewal, Chakravarty, and Saini 2010; Landsman and Stremersch 2011). To do so, we initially regressed each endogenous variable (core benefit provision,

⁴ We thank the Area Editor for recommending this approach.

preferential treatment, status elevation) on several predictors (past sales, past costs, and buying frequency) to obtain a customer-specific residual for each prioritization tactic: R_{CB} (residual from the core benefit provision regression), R_{PT} (residual from the preferential treatment regression), R_{SE} (residual from the status elevation regression). Then, given that the correction for endogeneity bias is conditional on the values of the endogenous variables, we estimated the interaction between each residual and the respective endogenous variable ($R_{CB} \times$ core benefit provision, $R_{PT} \times$ preferential treatment, $R_{SE} \times$ status elevation). Finally, we included the three residuals and the three interaction terms as additional predictors of the response variables (customer gratitude and customer entitlement) in our SEM.

Test of indirect effects hypotheses. To test the indirect effects of interest, we included direct effects from the prioritization tactics to profit growth and estimated direct and indirect effects simultaneously (Iacobucci, Saldanha, and Deng 2007). We employed bootstrapped SEM (5,000 draws), which builds on an empirical sampling distribution of the indirect effect (Zhao, Lynch Jr., and Chen 2010). These analyses provided bootstrapped confidence intervals and standard errors that enabled us to make inferences about the magnitude and statistical significance of each indirect effect (Hayes 2009). The results indicate that the model provides an acceptable fit to the data (χ^2 /d.f. = 2.35, p < .01, CFI = .88, and SRMR = .07). Further, the results offer support for five out of the six proposed indirect effects. Specifically, the results confirm H1a-c as they reveal that core benefit provision ($\gamma_{11}\beta_{31}\beta_{53}$ = .02, p < .05, H1a), preferential treatment ($\gamma_{12}\beta_{31}\beta_{53}$ = .02, p < .05, H1b), and status elevation ($\gamma_{13}\beta_{31}\beta_{53}$ = .02, p < .05, H1c) all have a significant positive

⁵ Traditional approaches for estimating indirect effects (e.g., Baron and Kenny 1986) rely on Sobel's z-test to assess the significance of such effects. However, as Preacher and Hayes (2004) and others have shown, Sobel's z-test is biased because the distribution of the product term that captures the indirect effect is non-normal. The resulting bias is magnified when – as we do in this study – the indirect effects being assessed involve more than one intervening variable (Zhao, Lynch Jr., and Chen 2010). Bootstrapping helps researchers overcome this bias, and it is for that reason that we employ bootstrapping in this study.

⁶ We use a composite parameter notation, e.g., $\gamma_{11}\beta_{31}\beta_{53}$, to describe the indirect effect that results from the product of the direct effects (e.g., $\gamma_{11} \times \beta_{31} \times \beta_{53}$) that form part of the causal chain being evaluated.

indirect effect on profit growth that is first mediated by gratitude and subsequently by sales growth. The results do not support H2a as the expected negative indirect effect of core benefit provision on profit growth is not significant ($\gamma_{21}\beta_{42}\beta_{54} = -.00$, p > .05). In contrast, the results support H2b and H2c as we find that preferential treatment ($\gamma_{22}\beta_{42}\beta_{54} = -.01$, p < .05) and status elevation ($\gamma_{23}\beta_{42}\beta_{54} = -.02$, p < .05) have a significant negative indirect effect on profit growth that is first mediated by entitlement and subsequently by service cost growth. Finally, we do not find significant direct effects from the prioritization tactics on profit growth ($\gamma_{51} = .06$, p > .05; $\gamma_{52} = -.04$, p > .05; $\gamma_{53} = -.03$, p > .05), a finding that indicates that the prioritization tactics' impact on profit growth is fully mediated by gratitude and entitlement (Zhao, Lynch Jr., and Chen 2010). These results, along with constituent path estimates and R² values for model constructs, are summarized in Figure 2 and Table 3.

[Insert Figure 2 and Table 3 about here]

Test of the relative indirect effect hypothesis. In H3 we argue that the ratio of each tactic's negative and positive indirect effect on profit growth differs. To test this hypothesis, we extended the analytical procedures outlined by Homburg, Grozdanovic, and Klarmann (2007). Based on the results presented above, we began our analysis by estimating the ratio of the negative indirect effect of core benefit provision on profit growth (via entitlement and cost growth) and the sum of the same effect and core benefit provision's positive indirect effect (via gratitude and sales growth) on profit growth. Formally:

(1)
$$RIE_{CB} = \frac{|\gamma_{21}\beta_{42}\beta_{54}|}{|\gamma_{21}\beta_{42}\beta_{54}| + |\gamma_{11}\beta_{31}\beta_{53}|} \times 100 \%.$$

where RIE_{CB} is the ratio of core benefit provision's indirect effects. We repeated the procedure to obtain the ratios for preferential treatment (RIE_{PT}) and status elevation (RIE_{SE}). We found that RIE_{SE} was higher than RIE_{PT} and RIE_{PT} was higher than RIE_{CB} (RIE_{SE} = 50%, RIE_{PT}

= 33%; RIE_{CB} = 0%). In order to test whether RIE_{SE} is significantly higher than RIE_{PT}, we ran our model again, constraining both ratios to be equal, and compared the fit of the constrained model to that of the unconstrained model using χ^2 values. We found that the difference between RIE_{SE} and RIE_{PT} was significant ($\Delta\chi^2_{(1)} = 13.08$, p < .01), in support of H3a. Repeating the same procedure for the remaining comparisons, we found support for H3b as the difference between RIE_{SE} and RIE_{CB} ($\Delta\chi^2_{(1)} = 6.16$, p < .05) was significant. We rejected H3c because the difference between RIE_{PT} and RIE_{CB} was not significant ($\Delta\chi^2_{(1)} = 3.43$, p > .05).

Rival model performance. We tested the adequacy of the proposed causal structure against a rival model, which included two additional paths: customer gratitude \rightarrow service cost growth and customer entitlement \rightarrow sales growth. Both of the additional paths were non-significant (p > .05) (see Figure 2), while the proposed relationships remained stable. Model fit was not significantly affected by the inclusion of the additional paths in the model ($\Delta \chi^2_{(2)} = .06$, p > .05).

Discussion of Study 1 Findings

The Study 1 results revealed that all three prioritization tactics enhance profit growth by initiating an indirect effect that includes customer gratitude and sales growth as key intervening variables. Further, the results indicated that preferential treatment and status elevation but not core benefit provision reduce profit growth by triggering an indirect effect mediated by customer entitlement and service cost growth. The results also revealed that the entitlement-driven indirect effect is stronger in magnitude relative to the gratitude-driven indirect effect for status elevation and preferential treatment than for core benefit provision. Collectively, the results support our dual process model as they confirmed that prioritization exerts offsetting effects on customer-level financial outcomes and that the profit gains firms derive from prioritization efforts likely depend on the combination of tactics they employ. Study 2 sought to extend these insights.

Study 2

Design, Sample, and Procedure

Two suppliers of industrial goods (competitors in the German market) and their customers provided the Study 2 data. Each supplier's typical customer is a small service provider. Both firms prioritized their customers by forming a high priority group that exceeded a certain level of past sales and ensured that resource investments in the low-priority customer group were minimized. The firms' prioritization programs differed in one key regard. Supplier 1 used prioritization as a purely internal resource-allocation scheme. That is, supplier 1 was low on prioritization transparency while supplier 2 was high on prioritization transparency.

As in Study 1, we collected survey-based data from customers across both firms, while each supplier granted us access to account-level financial data. Matching survey and objective data makes common method bias unlikely to occur (Podsakoff et al. 2003). Our data collection effort involved the random selection of 1,000 (600) customers targeted by supplier 1's (2's) prioritization efforts; we excluded customers shared between both firms from the sampling frame. Based on interviews with both suppliers and customers, we identified general managers, purchasing managers, and operations managers as adequate customer-side informants. In order to minimize key informant bias, we invited multiple respondents employed in any one of these positions to participate in the study from each of the customer firms. We collected all survey data using a three-wave procedure (pre-announcement, survey mailing, follow-up phone call). We excluded from further analysis responses provided by 37 (17) customer firms from supplier 1 (2) because of missing information. This procedure resulted in a sample of 373 (195) customer firms, for an effective response rate of 37.3% (32.5%). For data analysis purposes, we averaged

the responses provided by multiple informants from each of those customer firms.⁷ Further, using the same procedures as in Study 1, we concluded that Study 2 data are not significantly influenced by nonresponse bias.⁸

Finally, we undertook several steps to alleviate potential concerns associated with pooling data from two suppliers. First, we collected the data within the same three-month time window and from two highly similar suppliers competing in the same national market. At the time of data collection, there were no noteworthy differences between suppliers relating to national regions targeted, products sold, product prices, reputation for quality, or type of customers served. The firms' prioritization programs were nearly identical, with the exception of the previously noted difference regarding prioritization transparency (which serves as a grouping variable in our analyses). Further, in order to minimize the likelihood of confounds resulting from the pooling of firm data, we applied a matched-pair comparison process for the customers contained in our dataset using customer firm size, relationship duration, and national region as matching variables (Kumar, Venkatesan, and Reinartz 2008). This process involves matching customers from supplier 1 with customers from supplier 2 such that relative customer frequencies on the matched variables are similar in the samples from both suppliers. For instance, if 27% of the customers for the supplier 1 sample had relationships that lasted between 6-10 years, we ensured that the sample for supplier 2 also contained approximately 27% of customers with this same relationship duration. The matching variables employed were suggested by the suppliers as a means of classifying their customers (beyond sales levels) and were obtained from each firm's customer

⁷

⁷ The average number of informants was 1.92 for supplier 1 and 1.99 for supplier 2. Respondents' answers were highly consistent within firms. For each construct, the r_{wg} -index, which evaluates interrater agreement, was well above the recommended threshold of .70 (James, Demaree, and Wolf 1984). In addition, a comparison of the construct means for customer firms with only one informant versus those with multiple informants revealed no significant differences (p > .10). Thus, the averaging of responses for firms with multiple informants was deemed to be adequate and most appropriate for model estimation purposes.

⁸ Details are available from the authors upon request.

database. This matching procedure resulted in the retention of 302 customers (151 matched pairs) for further analysis.⁹

Measures

As shown in Appendix A, we measured our constructs using the same items as in Study 1. The constructs' adequacy was evaluated via a CFA. The results suggest that the measurement model offers a good fit to the data ($\chi^2/d.f. = 2.13$, p < .01, CFI = .96, and SRMR = .05). All item loadings are significant (p < .01), suggesting convergent validity. Relatively high Cronbach alpha values ($\alpha = .78$ or greater) confirm that the measures are reliable (Bagozzi and Yi 1988). Once again, the Fornell and Larcker (1981) test results support our conclusion that the constructs possess discriminant validity and multicollinearity is unlikely to influence our study results (Grewal, Cote, and Baumgartner 2004). For all subsequent analyses, we centered customer response variables around their respective supplier's mean to rule out the possibility of systematic differences in effect sizes across both suppliers.

Further, both suppliers provided objective financial customer-level data. We measured sales growth, service cost growth, and profit growth for the year following the collection of survey data the same way as in Study 1. We obtained the measures for the moderators from different sources. For the moderator dyadic tenure, we used a measure from company records that indicates the number of years a specific customer has been served by the same sales representative. We measured competitive intensity by averaging participants' responses to two items adapted from Jaworski and Kohli (1993): "Competitors of [focal supplier] often approach us with good offerings," and "The offerings of [focal supplier] are easily matched by its competitors." Finally, we coded prioritization transparency, which refers to whether suppliers

⁹ See Appendix B for a discussion of additional analyses performed to rule out the possibility that confounds associated with data pooling influenced the study's results.

openly share their prioritization schemes with customers, using a binary variable depending on the strategy pursued by each supplier (high prioritization transparency = 1, low prioritization transparency = 0). Table 2 offers a summary of descriptive statistics, correlations, and additional quality metrics for all constructs and financial performance measures.

Hypothesis Tests

For the same reasons as in Study 1, we employed SEM to assess the magnitude and significance of the six indirect effects of interest. Further, as in Study 1, we included the same covariates and the Garen (1984) correction factors when testing our study hypotheses. Study 2, however, only includes customers that were identified as high priority and is thus subject to sample selection bias (Verhoef 2003). In order to control for this type of bias, we also employed the Heckman (1976) correction procedure. We first used available data for a random set of customers – that included prioritized customers (responders and non-responders of our study) and non-prioritized customers – to run a probit model for each supplier in which we regressed the customer selection decision (selected for prioritization = 1, not selected for prioritization = 0) on covariates explaining the selection decision, i.e., past sales, customer firm size, and customer-supplier relationship duration. We then used the probit estimates to calculate the Heckman correction factor or inverse Mills ratio (IMR) by dividing the probability density function by the cumulative distribution function of the standard normal distribution. Finally, we included the IMR as an additional predictor of our response variables (gratitude and entitlement) in the SEM to evaluate the impact of the three prioritization tactics on profit growth above and beyond any potential selection bias effects.

Test of indirect effects hypotheses. We evaluated our indirect effects hypotheses using the same procedures as in Study 1. The global fit indices indicate that the proposed model offers a

good fit to the data (χ^2 /d.f. = 1.60, p < .01, CFI = .94, and SRMR = .05). Consistent with H1a-c, we found that core benefit provision ($\gamma_{11}\beta_{31}\beta_{53}$ = .12, p < .01, H1a), preferential treatment ($\gamma_{12}\beta_{31}\beta_{53}$ = .14, p < .01, H1b), and status elevation ($\gamma_{13}\beta_{31}\beta_{53}$ = .09, p < .01, H1c) have a significant positive indirect effect on profit growth that is first mediated by gratitude and subsequently by sales growth. Again, we had to reject H2a because core benefit provision did not exert a significant negative indirect effect on profit growth ($\gamma_{21}\beta_{42}\beta_{54}$ = -.01, p > .05). Consistent with H2b-c, we found that preferential treatment ($\gamma_{22}\beta_{42}\beta_{54}$ = -.05, p < .05, H2b) and status elevation ($\gamma_{23}\beta_{42}\beta_{54}$ = -.08, p < .01, H2c) have a significant negative indirect effect on profit growth that is mediated first by customer entitlement and subsequently by service cost growth. Finally, none of the three tactics had a significant direct effect on profit growth (γ_{51} = .06, p > .05; γ_{52} = .02, p > .05; γ_{53} = -.09, p > .05), which indicates that prioritization tactics' profit impact is fully mediated (Iacobucci, Saldanha, and Deng 2007). Table 3 summarizes the results of the indirect effects analysis, while Figure 2 reports constituent path estimates and R^2 values for endogenous constructs.

Test of the relative indirect effect hypothesis. We repeated the steps described in Study 1 to evaluate whether the ratio of each tactic's negative and positive indirect effect on profit growth differs. The results do not support H3a and H3c as RIE_{SE} was not significantly higher than RIE_{PT} (RIE_{SE} = 47%, RIE_{PT} = 26%; $\Delta\chi^2_{(1)}$ = 1.40, p > .05) and RIE_{PT} was not significantly higher than RIE_{CB} (RIE_{PT} = 26%, RIE_{CB} = 8%; $\Delta\chi^2_{(1)}$ = 1.34, p > .05). We found support for H3b since RIE_{SE} was significantly higher than RIE_{CB} (RIE_{SE} = 47%, RIE_{CB} = 8%; $\Delta\chi^2_{(1)}$ = 5.05, p < .05).

Test of the moderated relative indirect effect hypotheses. The remaining hypotheses (H4-H6) required that we test whether the prioritization tactics' relative indirect effects differed across moderating conditions. As Preacher and Hayes (2008) indicate, there is no established approach

for doing so. In the case of our study, the approach selected must fulfill two basic requirements. First, it needed to allow us to assess the moderators' impact along two chains of effects that include multiple mediators. Second, it needed to allow us to determine whether the moderators significantly altered the ratio of the competing prioritization tactics' indirect effects on the outcome variable, rather than simply altering the magnitude of each indirect effect in isolation. While multigroup analysis, path analysis, and interaction analysis can be used to fulfill the first requirement (Edwards and Lambert 2007), only multigroup procedures fulfill the second requirement (Homburg, Grozdanovic, and Klarmann 2007). Consequently, we used multigroup SEM to test the proposed conditional relative indirect effect hypotheses (Hayes 2009; Iacobucci, Saldanha, and Deng 2007). To do so, we performed median splits to create high versus low subsamples for the competitive intensity and dyadic tenure moderators (which was not necessary for the already binary "prioritization transparency" moderator).

We then extended the analytical procedures outlined in Equation 1 to evaluate the conditional relative indirect effect hypotheses. We illustrate the procedure for H4, which posits that the ratio of core benefit provision's negative indirect effect on profit growth to its positive indirect effect decreases as dyadic tenure increases. We began our analysis by estimating an unconstrained multigroup model using the two subsamples, low dyadic tenure versus high dyadic tenure. As in Equation 1 – but considering different moderator values for the same tactic – we then estimated the ratio of core benefit provision's indirect negative effect on profit growth and the sum of its indirect negative and indirect positive effect (RIE_{CB}) for the low and the high dyadic tenure subsamples separately. Formally:

(2)
$$RIE_{CB,c} = \frac{|\gamma_{c,21}\beta_{c,42}\beta_{c,54}|}{|\gamma_{c,21}\beta_{c,42}\beta_{c,54}| + |\gamma_{c,11}\beta_{c,31}\beta_{c,53}|} \times 100 \%,$$

where c stands for the value of the moderator such that 1 = low value and 2 = high value. To test

whether the relative indirect effect was statistically different across moderator subsamples, we estimated a multigroup SEM model with RIE_{CB,c} constrained to be equal across both subsamples. Using χ^2 values, we compared the fit of this model to that of the unconstrained model and interpreted a significant χ^2 difference test (with one degree of freedom) as offering support for the moderation hypothesis. We found no significant difference between the low and the high dyadic tenure conditions (RIE_{CB, 1} = 34%, RIE_{CB, 2} = 5%; $\Delta\chi^2_{(1)}$ = .58, p > .05) and thus concluded that the data do not support H4. Using the same procedures, we found that the data support H5 as the ratio of preferential treatment's negative versus positive indirect effect on profit growth is higher when competitive intensity is high than when it is low (RIE_{PT, 1} = 6%, RIE_{PT, 2} = 44%; $\Delta\chi^2_{(1)}$ = 4.23, p < .05). Likewise, in support of H6, the results indicated that the ratio of status elevation's negative versus positive indirect effect on profit growth is higher when prioritization transparency is high than when it is low (RIE_{SE, 1} = 20%, RIE_{SE, 2} = 72%; $\Delta\chi^2_{(1)}$ = 6.91, p < .01). Table 4 summarizes these results, as well as those for non-hypothesized moderation effects, none of which were significant (p > .10).

[Insert Table 4 about here]

Robustness checks. We compared the fit of our model to the same rival model as in Study 1. The results mirror those of Study 1, thus offering support for the robustness of our findings.

Discussion of Study 2 Findings

Study 2 offers support for the generalizability of our findings by replicating Study 1 results in a different context. The results are consistent with prior research as they indicate that customer prioritization does have desirable effects; that is, all three of the prioritization tactics enhance profit growth by increasing sales over time as a result of gratitude-driven customer behaviors. However, the results also reveal that customer prioritization has undesired consequences: both

preferential treatment and status elevation increase entitlement, undermining profit growth by increasing the costs incurred to service customers. The findings also support our expectation that symbolic tactics that emphasize hierarchical differences among customers (like status elevation) contribute relatively more to entitlement than gratitude when compared to tactics that provide more concrete benefits (like core benefit provision).

To develop a clearer understanding of the profit implications of the two competing processes, we estimated the bootstrapped total indirect effects (which is the sum of each tactic's desirable and undesirable indirect effect on profit growth). Core benefit provision and preferential treatment have significant positive total indirect effects on profit growth ($\beta = .10$, p < .01, and $\beta = .09$, p < .05, respectively). The total indirect effect of status elevation on profit growth approximates zero ($\beta = .01$, p > .05). Based on these results, customer prioritization's desirable effects appear to prevail. However, these effects change remarkably when the impact of moderators is considered. Specifically, preferential treatment's total indirect effect on profit growth is positive and significant when competitive intensity is low ($\beta = .17$, p < .01); it is non-significant when competitive intensity is high ($\beta = .02$, p > .05). Finally, the results indicate that status elevation's total indirect effect on profit growth is positive and significant when prioritization transparency is low ($\beta = .15$, p < .05) and negative and significant when it is high ($\beta = .11$, p < .05). Thus, depending on context, prioritization tactics may have positive, negative, or no effect on customer profit growth.

General Discussion

While the literature devotes substantial effort to understanding the desirable effects of customer prioritization initiatives, their potential undesired consequences remained unexplored. In addressing this important oversight, we find across two studies that prioritization programs'

profit-reducing effects temper their profit-enhancing effects. We also find that the extent to which this occurs depends on the prioritization tactics employed and contextual factors. These findings have important implications for theory and practice, which we discuss next.

Theoretical Implications

Undesirable customer behaviors undermine prioritization programs' profit-generating potential. To the best of our knowledge, our research is the first to consider prioritization programs' counterbalancing effects on prioritized customers' profitability. In so doing, this study reaffirms customer gratitude's role as an important motivator of "bright side" customer behaviors, a role suggested by SET's well-accepted reciprocity norm (Palmatier et al. 2009). In addition, we introduce SET's rank equilibrium norm to the marketing literature and build on its precepts to theoretically justify customer entitlement's role as a mediator of prioritization's "dark side" effects on customer profitability. We find that prioritization can induce customers to engage in entitled behaviors that lead them to demand more for less from their suppliers, which reduces profit growth by increasing service cost growth. This finding offers a theoretical explanation for the hitherto unexplained variance in prioritized customers' revenue-to-service-costs ratios (Shin, Sudhir, and Yoon 2012). Overall, our research suggests that studies concerned with the financial consequences of prioritized relationship investments might find it fruitful to consider the role of customer entitlement and its underlying rank equilibrium norm.

The ratio of negative and positive indirect effects on profit growth differs across prioritization tactics. We extend prior research by comparing the ratio of distinct prioritization tactics' negative and positive indirect effects on profit growth. Our findings reveal that core benefit provision has a positive indirect effect on profit growth (via gratitude and sales growth) while its negative indirect effect (via entitlement and service cost growth) is negligible.

However, we also find that preferential treatment and status elevation can have detrimental

effects on profit growth because both trigger a negative indirect effect on profit growth that undermines their positive indirect effect; status elevation does so to a greater degree than preferential treatment. These findings indicate that the more symbolic benefits a tactic offers, the higher its profit-undermining potential. We attribute this finding to the fact that symbolic tactics send a strong signal to customers that they enjoy a distinguished position in the customer hierarchy (Barone and Roy 2010), and such information is a critical driver of entitlement. Thus, our findings suggest that researchers should discriminate among different tactic types rather than focusing on one tactic or commingling tactics in order to adequately understand prioritization's profit impact.

The ratio of prioritization tactics' negative and positive indirect effects on profit growth varies across contexts. Our study offers insight into how moderators alter the ratio of prioritization tactics' negative versus positive indirect effect on profit growth, thus identifying conditions under which certain prioritization tactics are more or less likely to threaten customer profitability. Our findings reveal that returns from core benefit provision are positive regardless of moderating conditions because its positive indirect effect via gratitude largely determines its total indirect effect on profit growth. Further, the results suggest that preferential treatment's negative indirect effect is dominated by its positive indirect effect on profit growth when competitive intensity is low but both effects offset each other when competitive intensity is high. Finally, status elevation's negative indirect effect is clearly dominated by its positive indirect effect when prioritization transparency is low. When it is high, however, its negative indirect effect prevails. Thus, under worst case conditions (high competitive intensity and transparent prioritization), prioritization efforts may be the perfect recipe for undermining profit growth from the firm's most important customers.

These findings challenge conventional thinking about prioritization tactics in two ways.

Counter to the belief that preferential treatment is critical to realizing competitive advantages
(Lacey, Suh, and Morgan 2007), our results suggest that when competition for customers'
business is intense, preferential treatment may not contribute to profit growth. Further, common
wisdom suggests that prioritization transparency is desirable as it can help induce desirable
customer responses by offering a clear connection between customers' behaviors and the benefits
suppliers confer upon them. Our results indicate that prioritization transparency may actually be
detrimental to account profit growth because doing so appears to motivate customers to become
overly demanding in response to the elevated status they have "earned."

Managerial Implications

For managers, our study results highlight the challenges associated with developing profitable prioritization programs. Broadly speaking, our results suggest that the success of prioritization programs depends on managers' ability to minimize entitlement-driven customer behaviors while maximizing the programs' impact on gratitude-driven customer behaviors through a careful selection of tactics depending on context and underlying goals. Toward this end, our results reveal that across conditions, managers would be well-advised to make concrete tactics (such as core benefit provision) the focus of their prioritization efforts because doing so seems to strongly encourage grateful behaviors without priming entitled behaviors.

Further, our findings reveal that the ratio of status elevation's negative indirect effect and positive indirect effect on profit growth is larger than preferential treatment's ratio. Hence, managers should favor the latter over the former when the provision of symbolic benefits is part of the prioritization program. Preferential treatment, however, is not universally effective. Our results suggest that preferential treatments' total indirect effect on profit growth dissipates in highly competitive contexts. Therefore, when profit growth is the goal, firms should focus

preferential treatment on customers that are not heavily pursued by competitors. For those that are the object of substantial competitor attention, preferential treatment may only be employed to defend the relationship while sacrificing profitability (Lacey, Suh, and Morgan 2007).

Finally, our results suggest that purely symbolic tactics such as status elevation must be managed the most carefully. They are certainly meaningful when the goal is to prevent a particular customer from defecting (Dréze and Nunes 2009). However, when the desired outcome is profit growth, managers should be aware that status elevation is likely to trigger profit-undermining entitlement. Importantly, our results suggest that status elevation's positive indirect effect on profit growth is fully dominated by its negative indirect effect when firms are open about the prioritization scheme they employ. Given the widespread popularity of customer loyalty programs – which transparently and formally link status to customers' purchase history – these results counter many firms' intuitive beliefs that openly sharing their prioritization scheme encourages favorable customer behaviors. Rather, we suggest that managers should generally treat details of their prioritization scheme as confidential and not share them with customers.

Avenues for Further Research

Our study suggests several avenues for future research. First, our choice of competing mediators enabled us to advance a robust theoretical model for explaining why prioritization triggers desired and undesired financial outcomes. Our finding that prioritization tactics' profit impact is fully mediated by gratitude and entitlement supports the juxtaposition of these two constructs as it indicates they are meaningful counterparts that counterbalance each other's effects (Rucker et al. 2011). This finding is also consistent with recent research suggesting that gratitude is a more important "bright side" mediator than commitment and other relational variables, especially as it relates to behavioral outcomes (Palmatier, Dant, and Grewal 2007; Palmatier et al. 2009).

Nonetheless, our finding of "full mediation" through gratitude and entitlement does not justify

neglecting other theoretically important mediators. Current research (Rucker et al. 2011; Zhao, Lynch Jr., and Chen 2010) notes that a non-significant direct effect of tactics on profit growth might indicate that other well-known "bright side" mediators, such as commitment, may offer additional explanatory value (Morgan and Hunt 1994) that is suppressed by other unknown "dark side" mediators (which sum up to an insignificant direct effect). It would thus be fruitful for future studies to consider mediators beyond gratitude and entitlement with the goal of developing an integrated framework that includes "traditional" bright side mediators, such as trust and commitment, and "novel" dark side mediators. Second, all three prioritization tactics were employed simultaneously by the providers in our study. This enabled us to assess the concurrent effects of different tactics and how they behave relative to each other. Future research could examine whether specific tactic combinations yield incremental benefits under different conditions (Henderson, Beck, and Palmatier 2011). Third, our study data did not allow us to consider the costs associated with each tactic's implementation and usage. Considering such costs in future research could offer valuable insights regarding each tactic's cost-benefit ratio. Finally, we focus on B2B markets. In B2C markets, prioritization is spread across a more anonymous customer base. B2C customers provided with symbolic benefits thus might be more likely to respond with gratitude for being recognized as an individual and be less likely to feel entitled as they have limited market power. Hence, it could be promising to compare the relative magnitude of the competing paths initiated by prioritization tactics across B2B and B2C markets.

References

Anderson, Erin and Sandy D. Jap (2005), "The Dark Side of Close Relationships," *MIT Sloan Management Review*, 46 (3), 75-82.

Bagozzi, Richard P. and Youjae Yi (1988), "On the Evaluation of Structural Equation Models," *Journal of the Academy of Marketing Science*, 16 (1), 74-94.

Baron, Reuben M. and David A. Kenny (1986), "The Moderator–Mediator Variable Distinction in Social Psychological Research: Conceptual, Strategic, and Statistical Considerations," *Journal of Personality and Social Psychology*, 51 (6), 1173-82.

Barone, Michael J. and Tirthankar Roy (2010), "Does Exclusivity Always Pay Off? Exclusive Price Promotions and Consumer Response," *Journal of Marketing*, 74 (2), 121-32.

Blau, Peter M. (1964), Exchange and Power in Social Life. New York: Wiley.

Bolton, Ruth N., R. K. Kannan, and Matthew D. Bramlett (2000), "Implications of Loyalty Program Membership and Service Experiences for Customer Retention and Value," *Journal of the Academy of Marketing Science*, 28 (1), 95-108.

Boulding, William, Richard Staelin, Michael Ehret, and Wesley J. Johnston (2005), "A Customer Relationship Management Roadmap: What Is Known, Potential Pitfalls, and Where to Go," *Journal of Marketing*, 69 (4), 155-66.

Bowman, Douglas and Das Narayandas (2004), "Linking Customer Management Effort to Customer Profitability in Business Markets," *Journal of Marketing Research*, 41 (4), 433-47.

Boyd, Henry C. and Janet E. Helms (2005), "Consumer Entitlement Theory and Measurement," *Psychology & Marketing*, 22 (3), 271-86.

Brady, Michael K., Clay M. Voorhees, and Michael J. Brusco (2012), "Service Sweethearting: Its Antecedents and Customer Consequences," *Journal of Marketing*, 76 (2), 81-98.

Butori, Raphaëlle (2010), "Proposition for an improved version of the consumer entitlement inventory," *Psychology & Marketing*, 27 (3), 285-97.

Campbell, W. Keith, Angelica M. Bonacci, Jeremy Shelton, Julie J. Exline, and Brad J. Bushman (2004), "Psychological Entitlement: Interpersonal Consequences and Validation of a Self-Report Measure," *Journal of Personality Assessment*, 83 (1), 29-45.

Castellucci, Fabrizio (2010), "What's in it for them? Advantages of Higher-Status Partners in Exchange Relationships," *Academy of Management Journal*, 53 (1), 149-66.

Cisco (2012), "End-of-Sale for Cisco IronPort Platinum Plus Support Program," (accessed May 25, 2013), [available at

http://www.cisco.com/web/about/doing_business/legal/service_descriptions/docs/EOS-Bulletin-Platinum-Plus-External-2012.pdf].

Cropanzano, Russell and Marie S. Mitchell (2005), "Social Exchange Theory: An Interdisciplinary Review," *Journal of Management*, 31 (6), 874-900.

De Wulf, Kristof, Gaby Odekerken-Schröder, and Dawn Iacobucci (2001), "Investments in Consumer Relationships: A Cross-Country and Cross-Industry Exploration," *Journal of Marketing*, 65 (4), 33-50.

Doney, Patricia M. and Joseph P. Cannon (1997), "An Examination of the Nature of Trust in Buyer-Seller Relationships," *Journal of Marketing*, 61 (2), 35-51.

Dréze, Xavier and Joseph C. Nunes (2009), "Feeling Superior: The Impact of Loyalty Program Structure on Consumers' Perceptions of Status," *Journal of Consumer Research*, 35 (6), 890-905.

Edwards, Jeffrey R. and Lisa Schurer Lambert (2007), "Methods for Integrating Moderation and Mediation: A General Analytical Framework Using Moderated Path Analysis," *Psychological Methods*, 12 (1), 1-22.

Festinger, Leon (1954), "A Theory of Social Comparison Processes," *Human Relations*, 7 (2), 117-40.

Fisk, Glenda M. (2010), ""I Want It All and I Want It Now!" An Examination of the Etiology, Expression, and Escalation of Excessive Employee Entitlement," *Human Resource Management Review*, 20 (2), 102-14.

Foa, Uriel G. and Edna B. Foa (1974), *Societal Structures of the Mind*. Springfield, IL: Charles C. Thomas.

Fornell, Claes and David F. Larcker (1981), "Evaluating Structural Equation Models with Unobservable Variables and Measurement Error," *Journal of Marketing Research*, 18 (1), 39-50.

Frazier, Gary L., Elliot Maltz, Kersi D. Antia, and Aric Rindfleisch (2009), "Distributor Sharing of Strategic Information with Suppliers," *Journal of Marketing*, 73 (4), 31-43.

Garen, John (1984), "The Returns to Schooling: A Selectivity Bias Approach with a Continuous Choice Variable," *Econometrica: Journal of the Econometric Society*, 52 (5), 1199-218.

Gouldner, Alvin W. (1960), "The Norm of Reciprocity: A Preliminary Statement," *American Sociological Review*, 25 (2), 161-78.

Grewal, Rajdeep, Anindita Chakravarty, and Amit Saini (2010), "Governance Mechanisms in Business-to-Business Electronic Markets," *Journal of Marketing*, 74 (4), 45-62.

Grewal, Rajdeep, Joseph A. Cote, and Hans Baumgartner (2004), "Multicollinearity and Measurement Error in Structural Equation Models: Implications for Theory Testing," *Marketing Science*, 23 (4), 519-29.

Hayes, Andrew F. (2009), "Beyond Baron and Kenny: Statistical Mediation Analysis in the New Millennium," *Communication Monographs*, 76 (4), 408-20.

Heckman, James J. (1976), "The Common Structure of Statistical Models of Truncation, Sample Selection, and Limited Dependent Variables and a Simple Estimator for Such Models," *Annals of Economic and Social Measurement*, 5 (4), 475-92.

Henderson, Conor M., Joshua T. Beck, and Robert W. Palmatier (2011), "Review of the Theoretical Underpinnings of Loyalty Programs," *Journal of Consumer Psychology*, 21 (3), 256-76.

Homans, George C. (1961), *Social Behavior: Its Elementary Forms* (revised ed.). New York: Harcourt, Brace, and World.

Homburg, Christian, Mathias Droll, and Dirk Totzek (2008), "Customer Prioritization: Does It Pay Off, and How Should It Be Implemented?," *Journal of Marketing*, 72 (5), 110-30.

Homburg, Christian, Marko Grozdanovic, and Martin Klarmann (2007), "Responsiveness to Customers and Competitors: The Role of Affective and Cognitive Organizational Systems," *Journal of Marketing*, 71 (3), 18-38.

Homburg, Christian, Michael Müller, and Martin Klarmann (2011), "When Should the Customer Really Be King? On the Optimum Level of Salesperson Customer Orientation in Sales Encounters," *Journal of Marketing*, 75 (2), 55-74.

Homburg, Christian, Jan Wieseke, and Torsten Bornemann (2009), "Implementing the Marketing Concept at the Employee–Customer Interface: The Role of Customer Need Knowledge," *Journal of Marketing*, 73 (4), 64-81.

Iacobucci, Dawn, Neela Saldanha, and Xiaoyan Deng (2007), "A Meditation on Mediation: Evidence That Structural Equations Models Perform Better Than Regressions," *Journal of Consumer Psychology*, 17 (2), 139-53.

Infoactiv (2009), "Cisco Dramatically Reduces Outstanding Recovery Assets to Deliver a More Streamlined and Robust Business Model," (accessed May 25, 2013), [available at http://www.infoactiv.com.aw/clients2.html].

James, Lawrence R., Robert G. Demaree, and Gerrit Wolf (1984), "Estimating Within-Group Interrater Reliability With and Without Response Bias," *Journal of Applied Psychology*, 69 (1), 85-98.

Jaworski, Bernard J. and Ajay K. Kohli (1993), "Market Orientation: Antecedents and Consequences," *Journal of Marketing*, 57 (3), 53-70.

Jayachandran, Satish, Kartik Kalaignanam, and Meike Eilert (2013), "Product and Environmental Social Performance: Varying Effect on Firm Performance," *Strategic Management Journal*, 34 (10), 1255-64.

Kumar, V., Rajkumar Venkatesan, and Werner Reinartz (2008), "Performance Implications of Adopting a Customer-Focused Sales Campaign," *Journal of Marketing*, 72 (5), 50-68.

Lacey, Russell, Jaebeom Suh, and Robert M. Morgan (2007), "Differential Effects of Preferential Treatment Levels on Relational Outcomes," *Journal of Service Research*, 9 (3), 241-56.

Landsman, Vardit and Stefan Stremersch (2011), "Multihoming in Two-Sided Markets: An Empirical Inquiry in the Video Game Console Industry," *Journal of Marketing*, 75 (6), 39-54.

Lawler, Edward J. and Shane R. Thye (1999), "Bringing Emotions into Social Exchange Theory," *Annual Review of Sociology*, 25, 217-44.

Magee, Joe C. and Adam D. Galinsky (2008), "Social Hierarchy: The Self Reinforcing Nature of Power and Status," *The Academy of Management Annals*, 2 (1), 351-98.

Manchanda, Puneet, Peter E. Rossi, and Pradeep K. Chintagunta (2004), "Response Modeling with Nonrandom Marketing-Mix Variables," *Journal of Marketing Research*, 41 (4), 467-78.

Markle, Alex B. (2011), "Dysfunctional Learning in Decision Processes: The Case of Employee Reciprocity," *Strategic Management Journal*, 32 (13), 1411-25.

Meeker, B. F. (1971), "Decisions and Exchange," American Sociological Review, 36 (3), 485-95.

Morales, Andrea C. (2005), "Giving Firms an "E" for Effort: Consumer Responses to High-Effort Firms," *Journal of Consumer Research*, 31 (4), 806-12.

Morgan, Robert M. and Shelby D. Hunt (1994), "The Commitment-Trust Theory of Relationship Marketing," *Journal of Marketing*, 58 (3), 20-38.

Naumann, Stefanie E., Barbara D. Minsky, and Michael C. Sturman (2002), "The Use of the Concept "Entitlement" in Management Literature: A Historical Review, Synthesis, and Discussion of Compensation Policy Implications," *Human Resource Management Review*, 12 (1), 145-66.

Palmatier, Robert W., Rajiv P. Dant, and Dhruv Grewal (2007), "A Comparative Longitudinal Analysis of Theoretical Perspectives of Interorganizational Relationship Performance," *Journal of Marketing*, 71 (4), 172-94.

Palmatier, Robert W., Cheryl Burke Jarvis, Jennifer R. Bechkoff, and Frank R. Kardes (2009), "The Role of Customer Gratitude in Relationship Marketing," *Journal of Marketing*, 73 (5), 1-18.

Palmatier, Robert W., Lisa K. Scheer, Mark B. Houston, Kenneth R. Evans, and Srinath Gopalakrishna (2007), "Use of Relationship Marketing Programs in Building Customer—Salesperson and Customer—Firm Relationships: Differential Influences on Financial Outcomes," *International Journal of Research in Marketing*, 24 (3), 210-23.

Podsakoff, Philip M., Scott B. Mackenzie, Jeong-Yeon Lee, and Nathan P. Podsakoff (2003), "Common Method Biases in Behavioral Research: A Critical Review of the Literature and Recommended Remedies," *Journal of Applied Psychology*, 88 (5), 879-903.

Preacher, Kristopher J. and Andrew F. Hayes (2004), "SPSS and SAS Procedures for Estimating Indirect Effects in Simple Mediation Models," *Behavior Research Methods, Instruments*, & Computers, 36 (4), 717-31.

---- (2008), "Asymptotic and Resampling Strategies for Assessing and Comparing Indirect Effects in Multiple Mediator Models," *Behavior Research Methods*, 40 (3), 879-91.

Rapp, Adam A., Daniel G. Bachrach, and Tammy L. Rapp (2013), "The Influence of Time Management Skill on the Curvilinear Relationship Between Organizational Citizenship Behavior and Task Performance," *Journal of Applied Psychology*, 98 (4), 668-77.

Reinartz, Werner, Manfred Krafft, and Wayne D. Hoyer (2004), "The Customer Relationship Management Process: Its Measurement and Impact on Performance," *Journal of Marketing Research*, 41 (3), 293-305.

Rucker, Derek D., Kristopher J. Preacher, Zakary L. Tormala, and Richard E. Petty (2011), "Mediation Analysis in Social Psychology: Current Practices and New Recommendations," *Social and Personality Psychology Compass*, 5 (6), 359-71.

Rust, Roland T., Tim Ambler, Gregory S. Carpenter, V. Kumar, and Rajendra K. Srivastava (2004), "Measuring Marketing Productivity: Current Knowledge and Future Directions," *Journal of Marketing*, 68 (4), 76-89.

Rust, Roland T., Katherine N. Lemon, and Valarie A. Zeithaml (2004), "Return on Marketing: Using Customer Equity to Focus Marketing Strategy," *Journal of Marketing*, 68 (1), 109-27.

Rust, Roland T. and Peter C. Verhoef (2005), "Optimizing the Marketing Interventions Mix in Intermediate-Term CRM," *Marketing Science*, 24 (3), 477-89.

Ryals, Lynette (2005), "Making Customer Relationship Management Work: The Measurement and Profitable Management of Customer Relationships," *Journal of Marketing*, 69 (October), 252-61.

Shin, Jiwoong, K. Sudhir, and Dae-Hee Yoon (2012), "When to "Fire" Customers: Customer Cost-Based Pricing," *Management Science*, 58 (5), 932-47.

Shugan, Steven M. (2005), "Brand Loyalty Programs: Are They Shams?," *Marketing Science*, 24 (2), 185-93.

Thibaut, John W. and Harold H. Kelley (1959), *The Social Psychology of Groups*. New York: Wiley.

Tuli, Kapil R., Ajay K. Kohli, and Sundar G. Bharadwaj (2007), "Rethinking Customer Solutions: From Product Bundles to Relational Processes," *Journal of Marketing*, 71 (3), 1-17.

Venkatesan, Rajkumar and V. Kumar (2004), "A Customer Lifetime Value Framework for Customer Selection and Resource Allocation Strategy," *Journal of Marketing*, 68 (4), 106-25.

Verhoef, Peter C. (2003), "Understanding the Effect of Customer Relationship Management Efforts on Customer Retention and Customer Share Development," *Journal of Marketing*, 67 (4), 30-45.

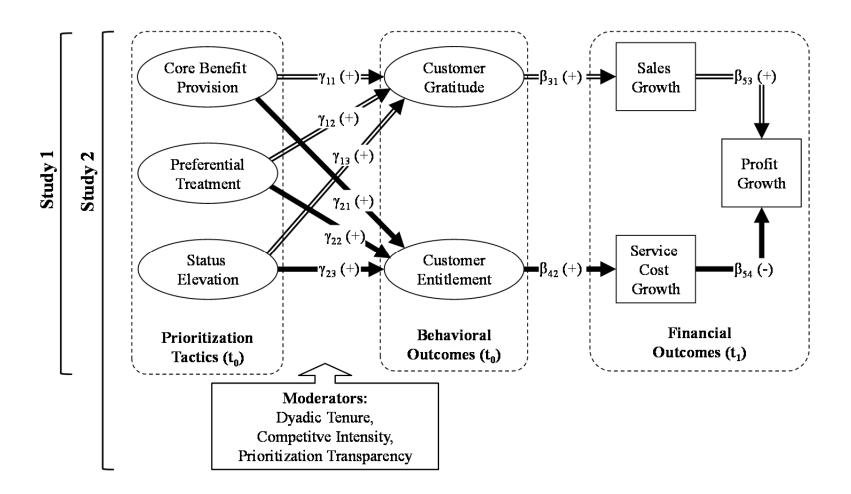
Yim, Frederick Hong-kit, Rolph E. Anderson, and Srinivasan Swaminathan (2004), "Customer Relationship Management: Its Dimensions and Effect on Customer Outcomes," *Journal of Personal Selling & Sales Management*, 24 (4), 263-78.

Zablah, Alex R., Danny N. Bellenger, Detmar W. Straub, and Wesley J. Johnston (2012), "Performance Implications of CRM Technology Use: A Multilevel Field Study of Business Customers and Their Providers in the Telecommunications Industry," *Information Systems Research*, 23 (2), 418-35.

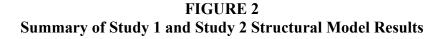
Zeithaml, Valarie A., Roland T. Rust, and Katherine N. Lemon (2001), "The Customer Pyramid: Creating and Serving Profitable Customers," *California Management Review*, 43 (4), 118-42.

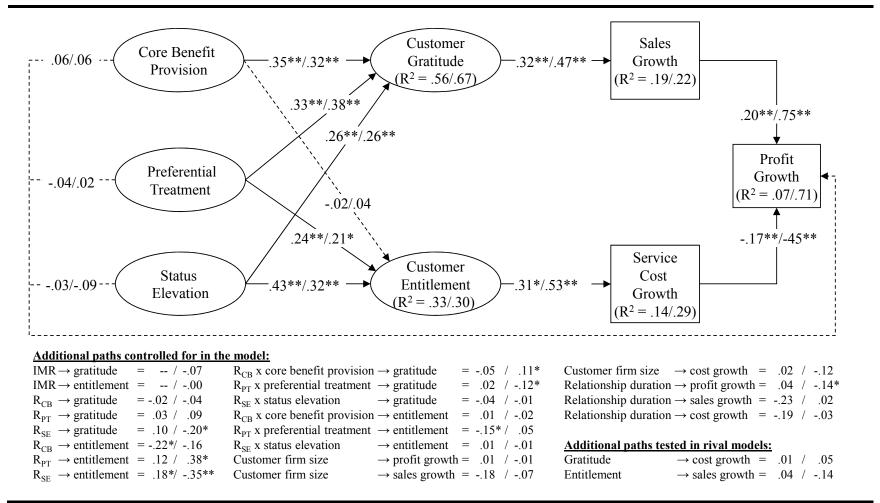
Zhao, Xinshu, John G. Lynch Jr., and Qimei Chen (2010), "Reconsidering Baron and Kenny: Myths and Truths about Mediation Analysis," *Journal of Consumer Research*, 37 (2), 197-206.

FIGURE 1
A Dual Process Model of the Effects of Customer Prioritization Tactics on Relationship Profitability



Notes: Prioritization tactics' positive indirect effects on profit growth (H_{1a}, H_{1b}, H_{1c}) are depicted by the double arrows, and their negative indirect effects (H_{2a}, H_{2b}, H_{2c}) are depicted by bold arrows. Ovals represent constructs assessed using data provided by (key) informant(s) at the customer firm. Boxes represent variables captured from archival data provided by the supplier firm. The time elapsed between t_0 and t_1 is one year.





Notes: Results for Study 1 are reported before the slash, and those for Study 2 are reported after the slash. Significant effects are illustrated by continuous lines. Dashed lines represent effects that are non-significant (p > .05) across both studies. Double-dashed lines (--) indicate not applicable. Details regarding the additional paths controlled for in the model are provided in the methods section.

^{* =} p < .05, ** = p < .01; results are based on two-tailed t-tests.

TABLE 1 Summary of Key Studies on the Effects of Customer Prioritization Tactics

			Priorit	ization Tactio	es	Custome	er Behaviors	Tactics-	Account-
Study	Level	Data	Concrete	Hybrid	Symbolic	Desirable	Undesirable	Behaviors Moderators	Level Profit Impact
Verhoef (2003)	Customer	Survey, financial	Loyalty program, direct mailings	None	None	Yes	No	No	No
Bowman and Narayandas (2004)	Customer	Survey, financial	Customer management efforts in sales, service and support	None	None	Yes	No	Yes	Yes
Reinartz, Krafft, and Hoyer (2004)	Firm	Survey, financial	Activities to retain customers, activities to manage upselling and cross-selling	None	None	No	No	N/A	No
Venkatesan and Kumar (2004)	Customer	Financial	Frequency of communication	None	None	No	No	N/A	Yes
Yim, Anderson, and Swaminathan (2004)	Firm	Survey	Focusing products and services on key customers	None	None	Yes	No	No	No
Ryals (2005)	Customer	Case studies	Adapted prices and levels of service	None	None	No	No	N/A	Yes
Rust and Verhoef (2005)	Customer	Financial	Relationship magazines, direct mailings	None	None	No	No	N/A	Yes
Homburg, Droll and Totzek (2008)	Firm	Survey	Prioritization in product, price, sales, communication, processes	None	None	Yes	No	No	No

TABLE 1 Continued

		<u>-</u>	Prio	ritization Tactic	5	Custome	r Behaviors	Tactics-	Account- Level Profit	
Study	Level	Data	Concrete	Hybrid	Symbolic	Desirable	Undesirable	Behaviors Moderators	Impact	
De Wulf, Odekerken- Schröder, and Iacobucci (2001)	Customer	Survey	None	Preferential treatment	None	Yes	No	Yes	No	
Lacey, Suh, and Morgan (2007)	Customer	Survey	None	Preferential treatment	None	Yes	No	Yes	No	
Barone and Roy (2010)	Customer	Experimental	None	Deal exclusivity	None	No	No	N/A	No	
Drèze and Nunes (2009)	Customer	Experimental	None	None	Status elevation	No	No	N/A	No	
This study	Customer	Survey, financial	Core benefit provision	Preferential treatment	Status elevation	Yes	Yes	Yes	Yes	

TABLE 2 Descriptive Statistics and Correlations

Study 1				Study 2				_											
Measure	M (SD)	AVE	CR	α	M (SD)	AVE	CR	α	1	2	3	4	5	6	7	8	9	10	11
1. Core benefit provision	5.02 (1.24)	.62	.86	.85	5.45 (1.28) ^b	.66	.89	.89	1.00	.35	.35	.51	.22	.16	.08	.18	.07	17	.02
2. Preferential treatment	4.11 (1.36)	.84	.94	.94	4.25 (1.60) ^b	.74	.90	.91	.39	1.00	.56	.62	.36	.13	.00	.14	.07	11	.01
3. Status elevation	4.06 (1.51)	.62	.83	.83	4.46 (1.77) ^b	.71	.88	.89	.55	.34	1.00	.54	.44	.11	.07	.06	01	05	.01
4. Customer gratitude	3.99 (1.36)	.70	.88	.87	4.81 (1.47) ^b	.75	.90	.90	.61	.51	.52	1.00	.42	.36	.17	.24	.13	07	00
5. Customer entitlement	4.31 (1.35)	.84	.94	.94	3.26 (1.55) ^b	.58	.80	.78	.25	.34	.44	.41	1.00	.07	.33	13	.02	03	.00
6. Sales growth ^a	1.98 (11.15)				3.40 (17.92)				.08	.10	.09	.16	.01	1.00	.24	.50	.12	.02	01
7. Service cost growth ^a	3.31 (12.69)				3.04 (19.47)				.07	.06	.03	.03	.21	.43	1.00	17	.01	.05	.00
8. Profit growth ^a	0.20 (1.81)				3.39 (16.47)				01	06	01	.08	06	.17	16	1.00	.09	.00	.02
9. Dyadic tenure ^a					4.34 (4.06)												1.00	.03	03
10. Competitive intensity					3.82 (1.52)													1.00	03
11. Prioritization transparency					1.50 (.50)														1.00

Notes: Double-dashed lines (--) indicate not applicable. M = mean, SD = standard deviation, AVE = average variance extracted, CR = composite reliabilities, α = Cronbach's alpha. Study 1(2) correlations are reported below (above) the diagonal (i.e., shaded correlations are those for Study 2). For Study 1, correlations larger than or equal to |.14| are statistically significant (p < .05, two-tailed). For Study 2, correlations larger than or equal to |.13| are statistically significant (p < .05, two-tailed).

^a = Numbers are divided by a constant to preserve data confidentiality, ^b = Variables were centered around the mean of the respective supplier for model estimation purposes.

TABLE 3
Bootstrapped SEM Indirect Effect Estimates

		Study 1	Study 2
Hypothesized Indirect Effect	Нур.	Path Coefficient	Path Coefficient
Core benefit provision → customer gratitude → sales growth → profit growth	H_{1a}	.02*	.12**
Preferential treatment → customer gratitude → sales growth → profit growth	H_{1b}	.02*	.14**
Status elevation → customer gratitude → sales growth → profit growth	H_{1c}	.02*	.09**
Core benefit provision \rightarrow customer entitlement \rightarrow service cost growth \rightarrow profit growth	H_{2a}	00	01
Preferential treatment \rightarrow customer entitlement \rightarrow service cost growth \rightarrow profit growth	H_{2b}	01*	05*
Status elevation \rightarrow customer entitlement \rightarrow service cost growth \rightarrow profit growth	H_{2c}	02*	08**

Notes: All path coefficients are reported in standardized form. * = p < .05, ** = p < .01; results are based on two-tailed t-tests.

TABLE 4
Results of the Moderation Analyses

Moderated Relative Indirect Effects of Prioritization Tactics on Profit Growth

	Moderator Dyadic Tenure						derator ive Intensity		Moderator Prioritization Transparency					
Independent Variable	Hypo- thesis	Low	High	Δ χ² (d.f.)	Hypo- thesis		High	$\Delta \chi^2$ (d.f.)	Hypo- thesis	Low	High	Δ χ² (d.f.)		
Core benefit provision	H4	.02/(.02+.04) = 34%	.01/(.01+.21) = 5%	.58 (1)		.05/(.05+.13) = 28%	.01/(.01+.09) = 10%	2.69 (1)		.02/(.02+.08) = 20%	.02/(.02+.15) = 12%	.65 (1)		
Preferential treatment		.04/(.04+.09) = 31%	.05/(.05+.18) = 22%	.24 (1)	Н5	.01/(.01+.16) = 6%	.07/(.07+.09) = 44%	4.23 (1)*		.05/(.05+.15) = 25%	.07/(.07+.12) = 37%	.28 (1)		
Status elevation		.08/(.08+.05) = 62%	.06/(.06+.08) = 43%	.37 (1)		.09/(.09+.05) = 64%	.08/(.08+.11) = 42%	.67 (1)	Н6	.05/(.05+.20) = 20%	.18/(.18+.07) = 72%	6.91 (1)**		

Notes: Double-dashed lines (--) indicate not applicable. Results presented in gray font are for non-hypothesized relative moderation effects.

^{* =} p < .05, ** = p < .01.

APPENDIX A Measurement Items

	Loadings			
Scale	Study 1	Study 2		
Core benefit provision (Adapted from Tuli, Kohli, and Bharadwaj 2007)				
[Supplier X] aligns products to our needs.	.54	.85		
[Supplier X] offers our firm valuable market know-how.	.96	.90		
[Supplier X] offers our firm excellent price deals.	.94	.72		
[Supplier X]'s sales person(s) suggest(s) products and services that best solve our problems.	.61	.78		
Preferential Treatment (Adapted from De Wulf, Odekerken-Schröder, and Iacobu and Morgan 2007)	cci 2001; L	acey, Suh,		
We feel that [supplier X] gives our firm better treatment than most customers get.	.85	.89		
We feel that [supplier X] gives our firm faster service than most customers get.	.96	.90		
We feel that [supplier X] does things for our firm that it doesn't do for most other customers.	.93	.79		
Status Elevation (Adapted from Drèze and Nunes 2009)				
We believe that our firm has a high standing as a customer of [supplier X].	.85	.86		
We believe that [supplier X] appreciates us as a customer more than most of its other customers.	.74	.93		
We believe that we are a very important customer of [supplier X].	.76	.72		
Customer Gratitude (Adapted from Palmatier et al. 2009)				
[Supplier X] receive opportunities to earn additional business from our firm as payback for their past efforts.	.81	.86		
We do business with [supplier X] because we feel gratitude for the extra effort they put into dealing with our firm.	.84	.91		
We give more business to [supplier X] because we owe it to them.	.87	.82		
Customer Entitlement (Adapted from Campbell et al. 2004)				
We claim significant effort from [supplier X] because we deserve it.	.91	.78		
We demand the best possible level of service from [supplier X] because we feel we are entitled to it.	.93	.77		
We demand the best from [supplier X] because we are worth it.	.91	.73		

APPENDIX B

Additional Tests to Account for the Effects of Data Pooling

As noted in the text, we pooled data from customers serviced by two competing suppliers in the same national market and employed a matching procedure to ensure that sample idiosyncrasies did not unduly influence study results. To further assess whether differences between the two companies influenced our findings, we specified and tested the proposed structural model using data provided by non-prioritized customers from both firms (these data were not utilized to test any of the other models considered in the study). Specifically, we also surveyed non-prioritized customers of both suppliers and received usable answers from 156 (135) customers of supplier 1 (2). We then specified and tested the proposed structural model using the SEM multigroup procedure, with data from each supplier used for each subgroup. Using nested model comparisons, we tested for significance differences in the structural path estimates across the two companies. This analysis revealed no significant differences (p > .10) in the structural model coefficients across the groups. Based on these results, we conclude that company-specific factors are unlikely to have influenced the results of our study, particularly those regarding the moderating role of prioritization transparency.